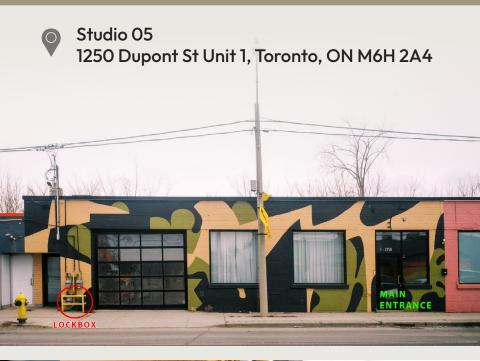


STUDIO RENTAL QUICK GUIDE



ARRIVAL & PARKING INFO

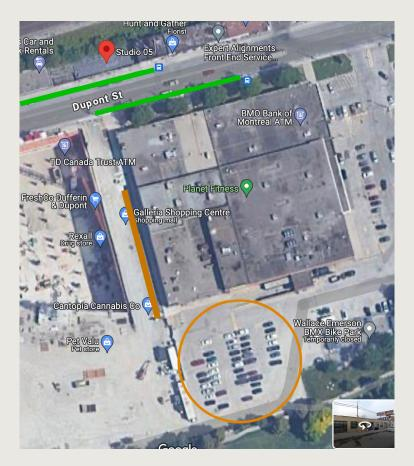




Street parking is available all along Dupont street, hours of parking may vary depending on weekday/ weekend. Please confirm whether or not you can park based on street signage.

We will not be responsible for parking issues from not observing municipal laws.

Galleria Mall is also across the street, and parking is available for patrons of the mall.



HOW TO CHECK IN

*PLEASE DO NOT ARRIVE EARLY as there may be other clients in the studio before your scheduled time.

Either a studio attendant will be available to open the door for you upon your arrival, or you will receive a lockbox code with a detailed email one day prior to your booking. Please be aware that the lockbox code will only become active at the time of your schedule appointment, early entry is not permitted.

FOOTWEAR

Please bring a separate pair of indoor shoes for use inside the studio. Winter shoes need to be removed. Shoe covers and communal slides are also available by the front entrance.

USE OF FURNITURE

DO NOT DRAG FURNITURE. When moving the furniture, please lift the items instead of dragging them.

Please take off your shoes if you need to step on the furniture. If furniture is moved please return them to their original locations before your booking is over.

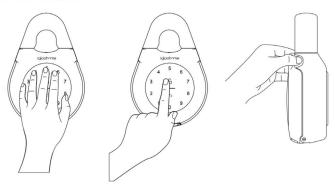
WIFI

Our studio has free Wi-fi for all studio guests. The user name/ password for wifi is located by the main entrance.

LOCKBOX INSTRUCTIONS

HOW TO UNLOCK THE LOCKBOX

- 1. Press any button on the keypad to wake the device up
- 2. Key in the pin code, then press the "Unlock Icon"
- 3. Open the lockbox



HOW TO LOCK THE LOCKBOX

- 1. Put the key back into the lockbox
- 2. Close the lid, the lockbox will auto-relock and you will hear a beep sound.

